Summary







#4 Program the Robot Dog, Dingco!

In the story, Wooju having fur allergy got present from his uncle, which is a robot dog called Dinco. Wooju learnt about how to code Dinco by using step-by-step instructions so that he can make Dinco put socks into the laundry basket. As he didn't put conditional order, Dinco keeps fetching all the socks even new ones in the house. To get Dinco identify only used socks, Wooju should use an if-then-else code. Does Dinco succeed in identifying items according to conditional code?



Series about computer coding






#software #hardware #programming #code



#decompose #order #break_it_down



#sequence #bug #debugging #mistakes in programs



#command #if #else #events #input #output



#loop #programming #repetition #training



#algorithms #procedure #problem's input #solve matrix



Coding Picture Books



Age: 4+

Volume: Total 7 titles

Size: 215*240mm

Page: 44p

Publication Date: March, 2020

Selling Point:

- (1) Help readers find out about programming and how computer programs work by solving problems in our everyday life
- (2) Encourage readers to improve their critical and logical thinking
- (3) Get the basic concepts of computer programs with simple code words and further information related to each subject at the end of the book

Coding Picture Books Composition BOOKCLUB



No.	Subject	English Title
1	Software	Java-man, Catch the Coding Monsters!
2	Decompose	Coding Project by a Robot Repairman
3	Sequence	My Best Friend, Coding Robot Como
4	If/else statement	Program the Robot Dog, Dingco!
5	Loop	Escape from the Universe
6	Algorithms	Momo in Wonderland with Coding Robot
7	Cyber Addiction	Am I Addicted to Computer Games?

Insides






from < Program the Robot Dog, Dingco! >

BOOKCLUB Insides Help readers <u>understand it through stories</u> that how the devices and gadgets we use each day work and how we can control them. 머리 땋아 묶기 1, 머리를 빗으로 빗는다. 2. 머리를 한 가닥으로 땋는다. 나나는 꼬모의 '머리 묶기'가 마음에 들지 않았어요. "음, 머리를 땋아서 묶으면 좋겠어." "알겠습니다. 그럼 머리를 땋아서 묶는 방법의 순서를 정해 주세요. 3. 머리카락 끝부분이 3cm 남으면 멈춘다 저는 그 정도는 고칠 수 있도록 코딩되어 있습니다." 나나는 빙굿 옷으며 '머리 묶기' 방법을 고쳐 주었지요. 4. 그 자리를 고무즐로 묶는다. 5. 머리에 머리핀을 꽂는다 화, 영마가

from < My Best Friend, Coding Robot Como >

Code Words





from < Java-man, Catch the Coding Monsters! >

Activity



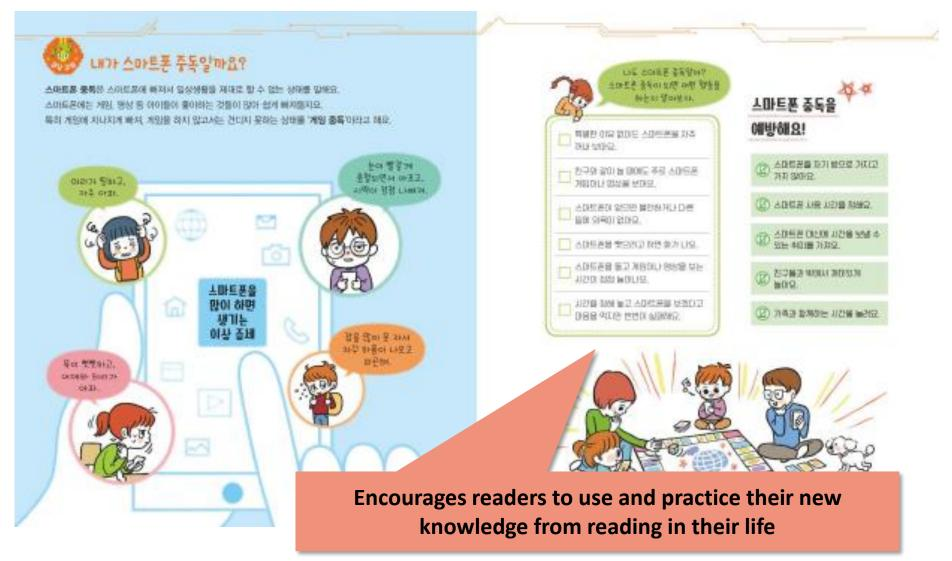


Reveal fascinating information about <u>robot</u>, <u>programmer</u>, <u>and logical thinking</u> that goes beyond the fun story

from < Coding Project by a Robot Repairman >

Further Information





from < Am I Addicted to Computer Games?>